
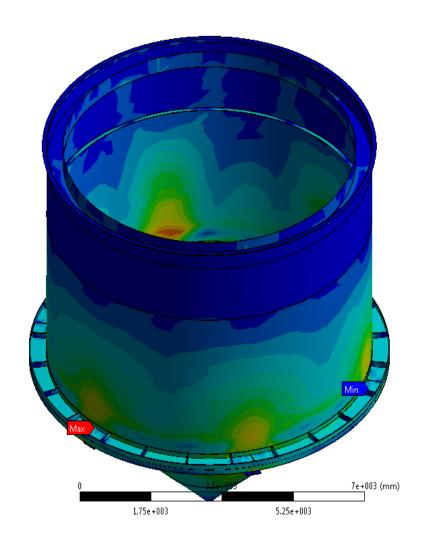
EQUIVALENT STRESS 1

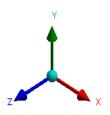


B: Static Structural

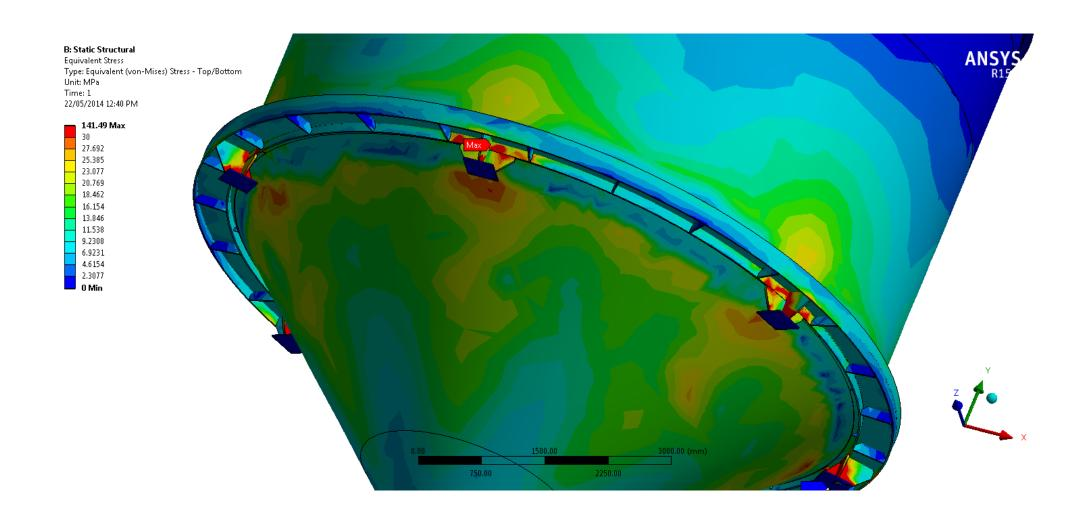
Equivalent Stress
Type: Equivalent (von-Mises) Stress - Top/Bottom
Unit: MPa
Time: 1
22/05/2014 12:44 PM







EQUIVALENT STRESS 2



DEFORMATION 1

B: Static Structural

Total Deformation Type: Total Deformation Unit: mm Time: 1 22/05/2014 12:43 PM

1.4362 Max

1.2766

1.1171 0.95748

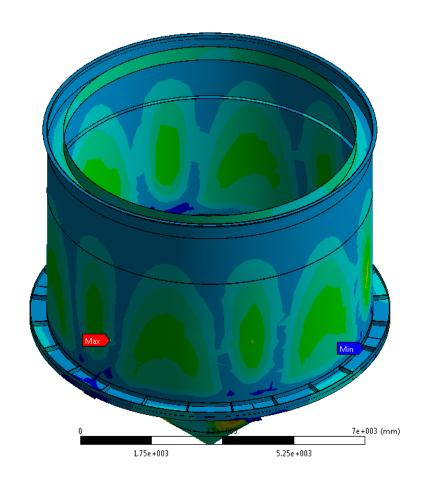
0.7979

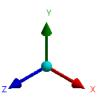
0.63832

0.47874 0.31916

0.15958

0 Min





DEFORMATION 2

